Selection guide

# Columns and resins for antibody purification and immunoprecipitation





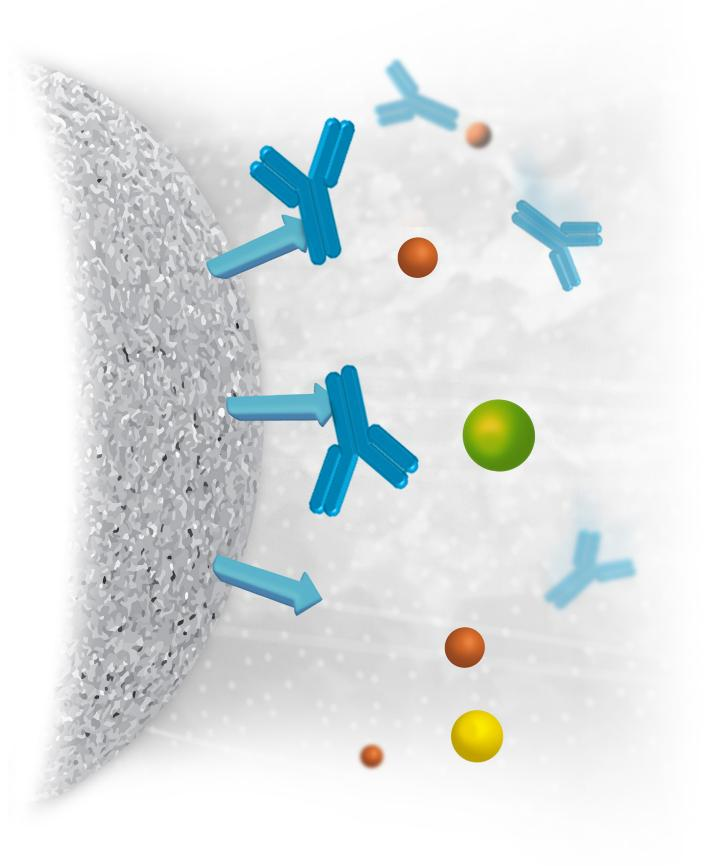
## Introduction to antibody purification and immunoprecipitation

### What is antibody purification?

Polyclonal antibodies, monoclonal antibodies (mAb), and antibody fragments are usually purified by affinity chromatography. Resins containing an immobilized ligand (e.g., protein A, protein G, or protein L) are used to capture antibodies and antibody fragments.

Affinity purification offers high selectivity. Purity levels above 95% are often possible in just one step.





### How does antibody purification work?

Antibody affinity chromatography is based on the high affinity and specificity to affinity ligands. The binding of an antibody to the ligand is reversible, and the antibody is often eluted by lowering the pH.

### Affinity ligands for antibody purification

### Protein A and protein G

While protein A and protein G affinity resins are similar in many respects, their specificities for immunoglobulin G (IgG) differ.

Protein G affinity resin is a good first choice for general purpose capture of antibodies at laboratory scale since it binds a broader range of IgG from eukaryotic species and also binds to more subclasses of IgG than Protein A (see Table 1).

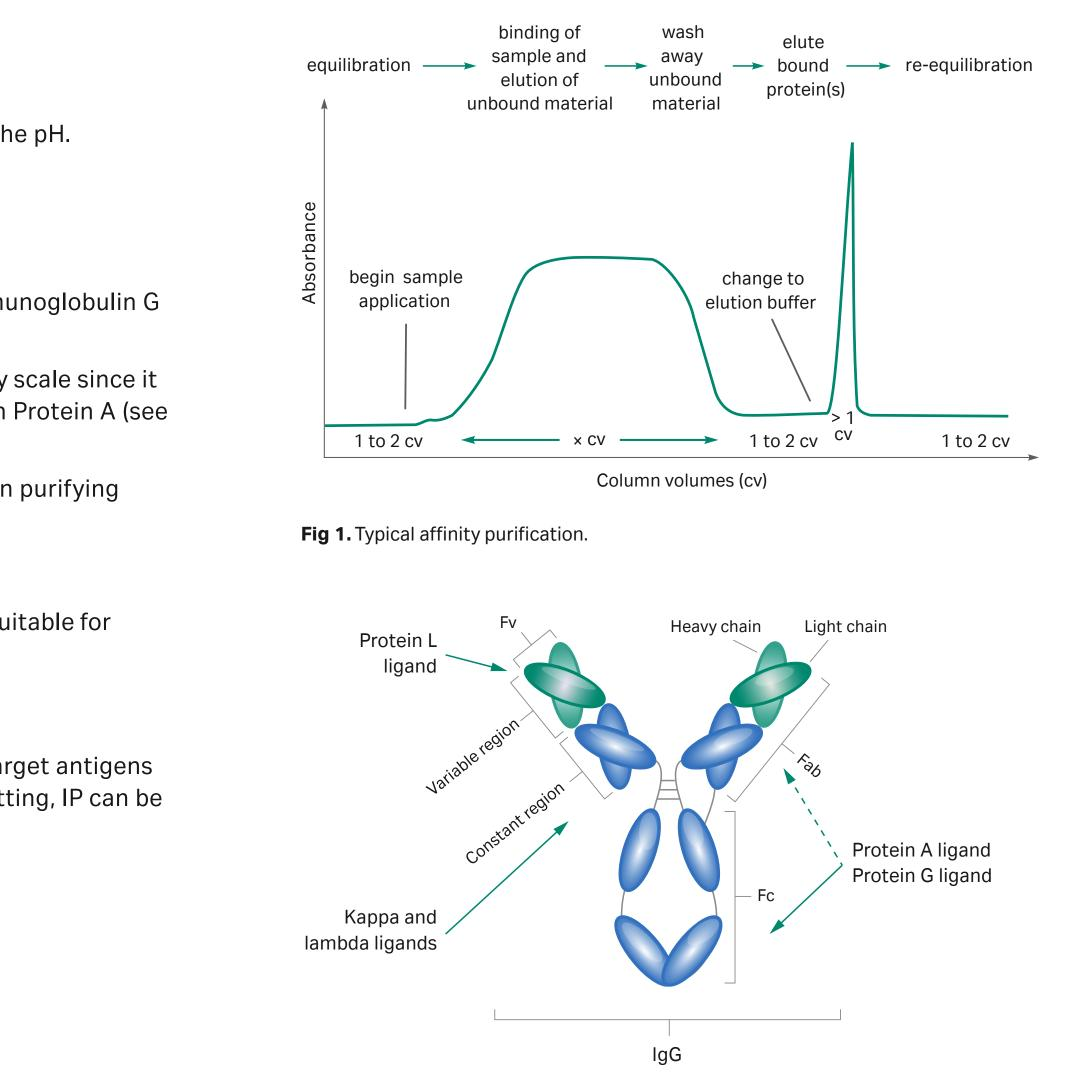
The protein A ligand is routinely used in pharmaceutical processes and is commonly preferred when purifying human monoclonal antibodies.

### **Protein L**

Protein L binds to the variable region of the kappa light chain. Therefore, protein L affinity resin is suitable for capture of a wide range of antibody fragments.

### What is immunoprecipitation?

Immunoprecipitation (IP) is a highly specific and effective technique for analytical separations of target antigens from crude cell lysates. When combined with other techniques, such as SDS-PAGE and immunoblotting, IP can be used to analyze and quantify your antigen.



**Fig 2.** IgG, which is by far the most common immunoglobulin, is commonly purified with protein G and protein A, both of which have a strong affinity to the Fc region of IgG. Protein L has a strong affinity to the variable region of kappa light chains.

## Which ligand should be used? **Binding affinities to affinity ligands**

Table 1. Relative binding strengths of antibodies from various species to protein A, protein G, and protein L

			Affinity*	
Species	Antibody class	Protein A	Protein G	Protein L
Human	IgG <sub>1</sub>	+++	+++	+++
	lgG <sub>2</sub>	+++	+++	+++
	IgG <sub>3</sub>	-	+++	+++
	IgG <sub>4</sub>	+++	+++	+++
	IgA	Variable	-	+++
	lgD	-	-	+++
	IgE	-	-	+++
	lgM**	Variable	-	+++
Mouse	IgG <sub>1</sub>	+	+++	+++
	IgG <sub>2a</sub>	+++	+++	+++
	IgG <sub>2b</sub>	+++	+++	+++
	IgG <sub>3</sub>	+	+++	+++
	lgM**	Variable	-	+++
Rat	IgG <sub>1</sub>	-	+	+++
	IgG <sub>2a</sub>	-	+++	+++
	IgG <sub>2b</sub>	-	+	+++
	IgG <sub>2c</sub>	nd	nd	+++
	IgG <sub>3</sub>	+	+	nd
Pig	Total IgG	+++	+++	+++
Dog	Total IgG	+	+	+
Cow	Total IgG	+	+++	-
Goat	Total IgG	-	+	-
Sheep	Total IgG	+/-	+	-
Chicken	Total IgG	nd	nd	-

			Affinity*	
Species	Antibody class	Protein A	Protein G	Protein L
Rabbit	Total IgG	+++	+++	nd
Avian egg yolk	lgY***	-	-	nd
Guinea pig	IgG <sub>1</sub>	+++	+	nd
Hamster	Total IgG	+	+	nd
Horse	Total IgG	+	+++	nd
Koala	Total IgG	-	+	nd
Llama	Total IgG	-	+	nd
Monkey (rhesus)	Total IgG	+++	+++	nd
Other	Kappa light chain (subtypes 1,3,4)	nd	nd	+++
	Lambda light chain	nd	nd	-
	Heavy chain	nd	nd	-
	Fab	+/-	+/-	+++
	ScFv	nd	nd	+++
	Dab	nd	nd	+++

+++ = strong binding

+ = weak binding

- = no binding

+/- = weak binding in some cases

nd = no data available


\* Protein G and Protein A: Relative binding strengths of antibodies from various species to protein G and protein A as measured in a competitive ELISA test. The amount of IgG required to give a 50% inhibition of binding of rabbit IgG conjugated with alkaline phosphatase was determined. Protein L: The binding of different radiolabeled IgGs to protein L-containing Peptostreptococcus magnus cells were measured. Relative binding strength of different IgGs to protein L is expressed as the percentage of bound IgG to the total amount of IgG. Binding to protein L occurs only if the immunoglobulin has the appropriate kappa light chains. Stated binding affinity refers only to species and subtypes with appropriate kappa light chains. Data from

De Chateau, M. et al. On the interaction between protein L and immunoglobulins of various mammalian species. Scand.J. Immunol. 37, 399-405 (1993).

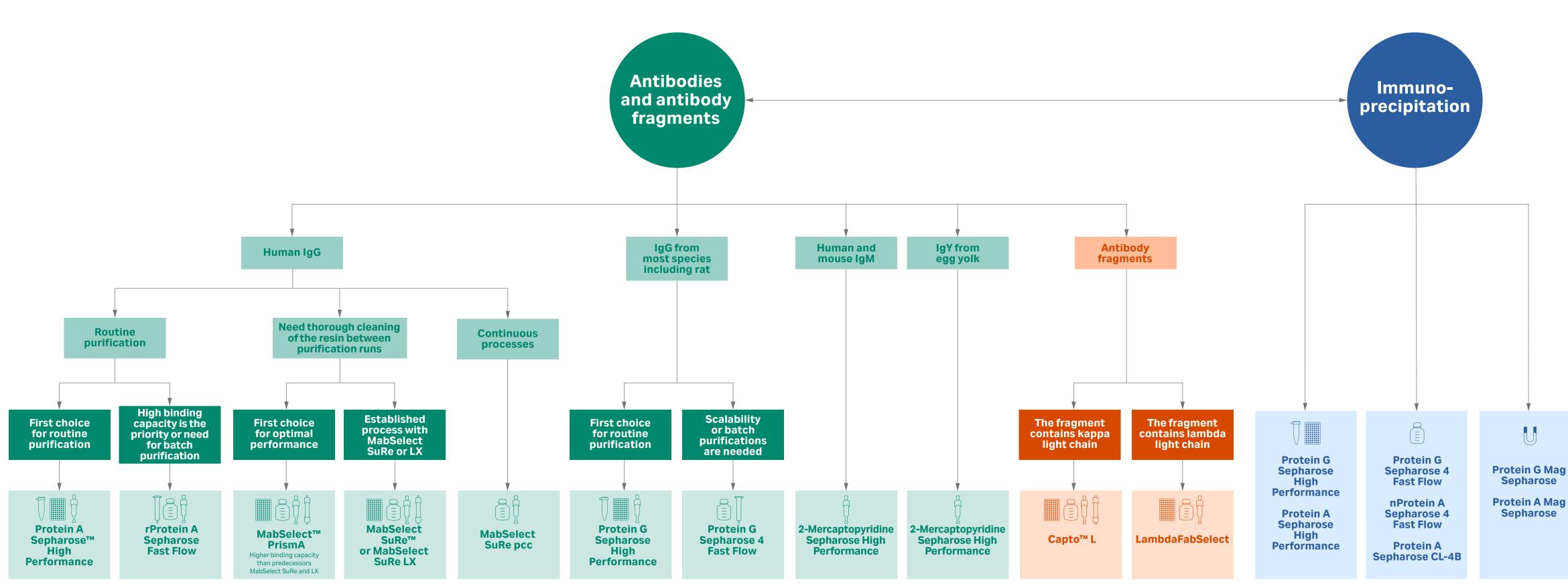
\*\* Purified using HiTrap IgM Purification HP columns

\*\*\* Purified using HiTrap IgY Purification HP columns





## **Select your antibody purification resin**



Details on format icons are presented on next page.




## Select the format according to your needs

					Protein Seption Let core	
	Resin in bulk	Gravity flow column (GraviTrap™)	Spin column (SpinTrap™)	96-well plate (MultiTrap™ and PreDictor™)	Magnetic beads (Mag Sepharose)	ŀ
lcon on page 5		Ţ	Ţ		U	
Application						
Small-scale preparative purification	•	•	•	•	•	
Process development	•			•		
High-throughput screening	•			•	•	
Immunoprecipitation (IP)	•		•	•	•	
Use						-
Batch adsorption	•				•	
Gravity	•	•				
Syringe						
Peristaltic pump	•					
Centrifuge	•		•	•		
Robotic system				•	•	
Chromatography system	All ÄKTA™ systems					ÄK ÄK ÄI ÄKT ÄK ÄK

<sup>1</sup> ÄKTApurifier has been discontinued and replaced by ÄKTA pure

<sup>2</sup> ÄKTAexplorer has been discontinued and replaced by ÄKTA avant

<sup>3</sup> ÄKTAFPLC has been discontinued and replaced by ÄKTA pure 25







If you need further guidance for product selection, download our free Purify App <u>cytiva.com/purify</u>

## **Ordering information**

### **Protein A ligand-based resins**

Resin	Main feature	Particle size, d <sub>50v</sub> * :	Format	Product name	Approx. binding capacity**	Volume	Pack size	Product code							
Protein A Sepharose	A good first choice for routine purifications. The small bead size (34 $\mu$ m) ensures the	~ 34 µm	HiTrap column	HiTrap Protein A HP	25 mg/column	1 mL	1 column	29048576							
High Performance (HP)	lowest sample dilution of the eluted peak.							2 columns	17040203						
							5 columns	17040201							
					125 mg/column	5 mL	1 column	17040301							
							5 columns	17040303							
			Spin column	Protein A HP SpinTrap	1 mg/column	100 µL	16 columns	28903132							
			96-well plate	Protein A HP MultiTrap	0.5 mg/well	100 µL/well	4 plates	28903133							
Protein A Sepharose CL-4B	A classic, well documented resin, suitable for immunoprecipitation procedures.	~ 90 µm	Resin in bulk	Protein A Sepharose CL-4B	20 mg/mL resin	25 mL	1 bottle	17096303							
								500 mL	1 bottle	17096302					
					20 mg/mL swelled resin	1.5 g	1 bottle	17078001							
rProtein A Sepharose Fast Flow (FF)	A good choice when high capacity or batch purification is needed. The recombinant	~ 90 µm	Resin in bulk	rProtein A Sepharose Fast Flow	50 mg/mL resin	5 mL	1 bottle	17127901							
	protein A ligand has been engineered to favor an oriented coupling giving a matrix with enhanced binding capacity.					25 mL	1 bottle	17127902							
						200 mL	1 bottle	17127903							
			HiTrap column	HiTrap rProtein A FF	28 mg/column	1 mL	2 columns	17507902							
								5 columns	17507901						
					140 mg/column	5 mL	1 column	17508001							
							5 columns	17508002							
			Gravity flow column	rProtein A GraviTrap	28 mg/column	1 mL	10 columns	28985254							
MabSelect PrismA	An excellent choice when purifying multiple types of antibodies, because the resin can	~ 60 µm	Resin in bulk	MabSelect PrismA	80 mg/mL resin	25 mL	1 bottle	17549801							
	be thoroughly cleaned between runs to minimize the risk of cross-contamination. The alkali-tolerant protein A ligand allows use of 0.5 to 1.0 M NaOH. MabSelect PrismA has					200 mL	1 bottle	17549802							
	very high dynamic binding capacities at most commonly used residence times.		HiTrap column	HiTrap MabSelect PrismA	40 mg/column	1 mL	1 column	17549851							
							5 columns	17549852							
											HiTrap MabSelect PrismA	200 mg/column	5 mL	1 column	17549853
									5 columns	17549854					
			HiScreen column	HiScreen MabSelect PrismA	188 mg/column	4.7 mL	1 column	17549815							

### ■ BACK TO RESIN SELECTION GUI

D	Е	

### Protein A ligand-based resins (continued)

Resin	Main feature	Particle size, d <sub>50v</sub> * :	Format	Product name	Approx. binding capacity**	Volume	Pack size	Product co
MabSelect SuRe	The ligand is a recombinant alkali-tolerant protein A that is resistant to harsh cleaning	~ 85 µm	Resin in bulk	MabSelect SuRe	50 mg/mL resin	25 mL	1 bottle	17543801
	agents (e.g., 0.1 to 0.5 M NaOH).				_	200 mL	1 bottle	17543802
			HiTrap column	HiTrap column HiTrap MabSelect SuRe	30 mg/column	1 mL	1 column	29049104
						_	5 columns	11003493
					150 mg/column	5 mL	1 column	11003494
						_	5 columns	11003495
			HiScreen column	HiScreen MabSelect SuRe	141 mg/column	4.7 mL	1 column	28926977
			96-well plate	PreDictor MabSelect SuRe, 6 µL	N/A <sup>†</sup>	6 µL/well	4 plates	28925823
				PreDictor MabSelect SuRe, 20 µL	N/A <sup>†</sup>	20 µL/well	4 plates	28925824
				PreDictor MabSelect SuRe, 50 µL	N/A <sup>†</sup>	50 µL/well	4 plates	28925825
MabSelect SuRe LX	Same features as MabSelect SuRe with increased antibody binding capacity.	~ 85 µm	Resin in bulk	Resin in bulk MabSelect SuRe LX	60 mg/mL resin	25 mL	1 bottle	17547401
						200 mL	1 bottle	17547402
			HiTrap column	HiTrap MabSelect SuRe LX	30 mg/column	1 mL	5 columns	29268402
					150 mg/column	5 mL	5 columns	29157185
			HiScreen column	HiScreen MabSelect SuRe LX	141 mg/column	4.7 mL	1 column	17547415
			96-well plate	PreDictor MabSelect SuRe LX, 6 µL	N/A <sup>†</sup>	6 µL/well	4 plates	17547430
				PreDictor MabSelect SuRe LX, 20 µL	N/A <sup>†</sup>	20 µL/well	4 plates	17547431
				PreDictor MabSelect SuRe LX, 50 µL	N/A <sup>†</sup>	50 µL/well	4 plates	17547432
MabSelect SuRe pcc	Offers exceptional capacity at high flow rates. Well suited for mAb capture in a	~ 50 µm	Resin in bulk	MabSelect SuRe pcc	60 mg/mL resin	25 mL	1 bottle	17549101
	continuous process. The ligand is a recombinant alkali-tolerant protein A that is resistant to harsh cleaning agents (e.g., 0.1 to 0.5 M NaOH).				_	200 mL	1 bottle	17549102
			HiTrap column	HiTrap MabSelect SuRe pcc	Not tested	1 mL	5 columns	17549111
					Not tested	5 mL	1 column	17549112
Protein A Mag Sepharose	Magnetic beads designed to simplify enrichment of target proteins by	37 to 100 µm	Magnetic beads	Protein A Mag Sepharose	0.8 mg/vial	500 μL	1 vial	28944006
	immunoprecipitation. The magnetic beads are based on Sepharose with native protein A as ligand.				(the vial contains 100 µL beads)		4 vials	28951378

\* Median particle size of the cumulative volume distribution

\*\* According to recommended protocols. Dynamic binding capacity for human IgG. Determined at 6 min residence time for resin in bulk.

<sup>†</sup> The products are used for high-throughput screening of chromatographic conditions (i.e., capacity, selectivity, purity).

<sup>‡</sup> This product is part of our Custom Designed Media program. Delivery time may be longer than for standard products.

### **A** BACK TO RESIN SELECTION GUIDE

ode
01
02
04
93
94
95
77
23
24
25
01
02
)2 <sup>‡</sup>
35‡
15
30
31
32
D1 <sup>‡</sup>
)2 <sup>‡</sup>
11‡
12 <sup>‡</sup>
06
78

### **Protein G ligand-based resins**

Resin	Main feature	Particle size, d <sub>50v</sub> *:	Format	Product name	Approx. binding capacity**	Volume	Pack size	Product code	
Protein G Sepharose HP	A good first choice for routine purifications. The small bead size (34 $\mu m$ ) ensures narrow	~ 34 µm	HiTrap column	HiTrap Protein G HP	25 mg/column	1 mL	1 column	29048581	
	elution of the eluted peak.						2 columns	17040403	
							5 columns	17040401	
					125 mg/column	5 mL	1 column	17040501	
							5 columns	17040503	
			Spin column	Protein G HP SpinTrap	1 mg/column 100 μL	100 µL	16 columns	28903134	
				Ab SpinTrap			50 columns	28408347	
			96-well plate	Protein G HP MultiTrap	0.5 mg/well	100 μL/well	4 plates	28903135	
Protein G Sepharose 4 FF	A good choice when scaling up or batch purification is needed. Also suitable for	~ 90 µm	Resin in bulk	Protein G Sepharose 4 Fast Flow	st Flow 20 mg/mL resin	w 20 mg/mL resin	5 mL	1 bottle	17061801
	immunoprecipitation procedures.					25 mL	1 bottle	17061802	
						200 mL	1 bottle	17061805	
			Gravity flow column	Protein G GraviTrap	20 mg/column	1 mL	10 columns	28985255	
Protein G Mag Sepharose	Magnetic beads designed to simplify enrichment of target proteins by	37 to 100 µm	Magnetic beads	Protein G Mag Sepharose	1.3 mg/vial	500 μL	1 vial	28944008	
	immunoprecipitation. The magnetic beads are based on Sepharose with protein G as ligand.				(the vial contains 100 μL beads)		4 vials	28951379	
Protein G Sepharose 4 FF	A suitable starter kit for immunoprecipitation procedures, because it contains both		2 mL Protein G	2 bottles	17600235				
nProtein A Sepharose 4 FF	protein A and protein G ligand-based resins.				20 mg/mL resin nProtein A Sepharose 4 FF: 20 mg/mL resin	Sepharose 4 Fast Flow and 2 mL nProtein A Sepharose 4 Fast Flow			
Protein G Sepharose 4 FF	See features above for each resin.	~ 90 µm	Gravity flow column	rProtein A/Protein G	35 mg/column	1 mL	10 columns	28985256	
rProtein A Sepharose FF				GraviTrap					

\* Median particle size of the cumulative volume distribution

\*\* According to recommended protocols

### ■ BACK TO RESIN SELECTION GUIDE

### IgM and IgY purification resins

		Particle			Approx. binding			
Resin	Main feature	size, d <sub>50v</sub> *:	Format	Product name	capacity**	Volume	Pack size	Product co
2-Mercaptopyridine Sepharose HP	A thiophilic affinity resin designed for the purification of IgM, but it can also be used for purification of other immunoglobulins.	~ 34 µm	HiTrap column	HiTrap IgM Purification HP	5 mg lgM/column	1 mL	5 columns	17511001
2-Mercaptopyridine Sepharose HP	A thiophilic affinity resin designed for the purification of IgY, but it can also be used for purification of other immunoglobulins.	~ 34 µm	HiTrap column	HiTrap IgY Purification HP	100 mg lgY/column	5 mL	1 column	17511101

\* Median particle size of the cumulative volume distribution

\*\* According to recommended protocols

### Handbook: Affinity Chromatography. Vol. 1 Antibodies

Looking for protocols and tips for using affinity chromatography for antibody purification? Download our handbook from <u>cytiva.com/ProteinHandbooks</u>

🜖 cytiva

### **A** BACK TO RESIN SELECTION GUIDE





### **Antibody fragment purification resins**

Resin	Main feature	Particle size, d <sub>50v</sub> * :	Format	Product name	Approx. binding capacity**	Volume	Pack size	Product co
Capto L	The immunoglobulin-binding recombinant protein L ligand of Capto L	~ 85 µm	Resin in bulk	Capto L	25 mg human Fab/mL resin	5 mL	1 bottle	17547806
	has a strong affinity to the variable region of antibody kappa light chains. Capto L is the first choice for the capture of a wide range of antibody					25 mL	1 bottle	17547801
	fragments.					200 mL	1 bottle	17547802
			HiTrap column	HiTrap Protein L	25 mg human Fab/column	1 mL	1 column	29048665
					5 columns	17547851		
					125 mg human Fab/column	5 mL	1 column	17547815
							5 columns	17547855
	HiScreen column HiScreen Capto L	HiScreen Capto L	118 mg human Fab/column	4.7 mL	1 column	17547814		
			96-well plate	PreDictor Capto L, 6 µL	N/A <sup>†</sup>	6 µL	4 plates	17547830
				PreDictor Capto L, 20 µL	N/A <sup>†</sup>	20 µL	4 plates	17547831
				PreDictor Capto L, 50 µL	N/A <sup>†</sup>	50 µL	4 plates	17547832
LambdaFabSelect	An affinity resin designed for the purification of human Fab lambda	~ 75 µm	Resin in bulk	LambdaFabSelect	20 mg polyclonal human Fab lambda/mL resin	25 mL	1 bottle	17548201
	fragments. The ligand binds to the constant region of the lambda light chain.					200 mL	1 bottle	17548202
	iight chain.		HiTrap column	HiTrap LambdaFabSelect	20 mg polyclonal human Fab lambda/column	1 mL	5 columns	17548211
					100 mg polyclonal human Fab lambda/column	5 mL	1 column	17548212 <sup>-</sup>
			96-well plate	PreDictor LambdaFabSelect, 6 µL	N/A <sup>†</sup>	6 µL	4 plates	17548213
				PreDictor LambdaFabSelect, 20 µL	N/A <sup>†</sup>	20 µL	4 plates	17548214
				PreDictor LambdaFabSelect, 50 µL	N/A <sup>†</sup>	50 µL	4 plates	17548215

Resin	Main feature	size, d <sub>50v</sub> * :	Format	Product name	Approx. binding capacity**	Volume	Pack size	Product co
Capto L	The immunoglobulin-binding recombinant protein L ligand of Capto L	~ 85 µm	Resin in bulk	Capto L	25 mg human Fab/mL resin	5 mL	1 bottle	17547806
	has a strong affinity to the variable region of antibody kappa light chains. Capto L is the first choice for the capture of a wide range of antibody					25 mL	1 bottle	17547802
	fragments.					200 mL	1 bottle	17547802
			HiTrap column	HiTrap Protein L	25 mg human Fab/column	1 mL	1 column	29048665
							5 columns	17547851
					125 mg human Fab/column	5 mL	1 column	17547815
	HiScreen column HiScreen Capto L 96-well plate PreDictor Capto L, 6 µL				5 columns	17547855		
		HiScreen Capto L	118 mg human Fab/column	4.7 mL	1 column	17547814		
		PreDictor Capto L, 6 µL	N/A <sup>†</sup>	6 µL	4 plates	17547830		
				PreDictor Capto L, 20 µL	N/A <sup>†</sup>	20 µL	4 plates	17547831
				PreDictor Capto L, 50 µL	N/A <sup>†</sup>	50 µL	4 plates	17547832
LambdaFabSelect	An affinity resin designed for the purification of human Fab lambda	~ 75 µm	Resin in bulk	LambdaFabSelect	20 mg polyclonal human	25 mL	1 bottle	17548201
	fragments. The ligand binds to the constant region of the lambda light chain.				Fab lambda/mL resin	200 mL	1 bottle	17548202
			HiTrap column	HiTrap LambdaFabSelect	20 mg polyclonal human Fab lambda/column	1 mL	5 columns	17548211
					100 mg polyclonal human Fab lambda/column	5 mL	1 column	17548212
			96-well plate	PreDictor LambdaFabSelect, 6 µL	N/A <sup>†</sup>	6 µL	4 plates	17548213
				PreDictor LambdaFabSelect, 20 $\mu$ L	N/A <sup>†</sup>	20 µL	4 plates	17548214
				PreDictor LambdaFabSelect, 50 $\mu$ L	N/A <sup>†</sup>	50 µL	4 plates	17548215

\* Median particle size of the cumulative volume distribution

\*\* According to recommended protocols

<sup>†</sup> The products are used for high-throughput screening of chromatographic conditions (i.e., capacity, selectivity, purity).

<sup>‡</sup> This product is part of our Custom Designed Media program. Delivery time may be longer than for standard products.

### **A** BACK TO RESIN SELECTION GUIDE

code
806
801
802
665
851
815
855
814
830
831
832
201 <sup>‡</sup>
202 <sup>‡</sup>
211 <sup>‡</sup>
212 <sup>‡</sup>
213‡
214 <sup>‡</sup>
215 <sup>‡</sup>

### Antibody fragment purification resins (continued)

Resin	Main feature	Particle size, d <sub>50v</sub> * :	Format	Product name	Approx. binding capacity**	Volume	Pack size	Product co
KappaSelect	An affinity resin designed for the purification of human Fab kappa fragments. The ligand binds to the constant region of the kappa light chain. KappaSelect is a good second choice if Capto L does not work.	~75 µm	Resin in bulk	KappaSelect	15 mg polyclonal human Fab kappa/mL resin	25 mL	1 bottle	17545801
						200 mL	1 bottle	17545802 <sup>:</sup>
			HiTrap column	HiTrap KappaSelect	15 mg polyclonal human Fab kappa/column	1 mL	5 columns	17545811 <sup>:</sup>
					45 mg polyclonal human Fab kappa/column	5 mL	1 column	17545812 <sup>3</sup>
			96-well plate	PreDictor KappaSelect, 6 µL	N/A <sup>†</sup>	6 µL	4 plates	28980195 <sup>-</sup>
				PreDictor KappaSelect, 20 µL	N/A <sup>†</sup>	20 µL	4 plates	28980196 <sup>3</sup>
				PreDictor KappaSelect, 100 µL	N/A <sup>†</sup>	100 µL	4 plates	28952733 <sup>:</sup>

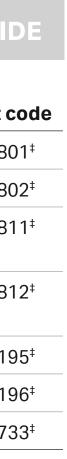
\* Median particle size of the cumulative volume distribution

\*\* According to recommended protocols

<sup>†</sup> The products are used for high-throughput screening of chromatographic conditions (i.e., capacity, selectivity, purity).

<sup>‡</sup> This product is part of our Custom Designed Media program. Delivery time may be longer than for standard products.

### **A** BACK TO RESIN SELECTION GUIDE



### cytiva.com/protein-purification

Cytiva and the Drop logo are trademarks of Global Life Sciences IP Holdco LLC or an affiliate. ÄKTA, Capto, GraviTrap, HiScreen, HiTrap, MabSelect, MabSelect SuRe, MultiTrap, PreDictor, Sepharose and SpinTrap are trademarks of Global Life Sciences Solutions USA LLC or an affiliate doing business as Cytiva.

Protein L is covered by US 6,822,075, US 6,162,903, US 6,884,629 and equivalent patents and patent applications in other countries owned by Affitech AS and exclusively licensed to Cytiva.

KappaSelect incorporates BAC BV's proprietary ligand technology, which has been exclusively licensed to Cytiva for affinity separation. Other uses of this product may require a separate license from BAC BV, Huizerstraatweg 28, 1411 GP Naarden, The Netherlands.

### © 2021 Cytiva

All goods and services are sold subject to the terms and conditions of sale of the supplying company operating within the Cytiva business. A copy of those terms and conditions is available on request. Contact your local Cytiva representative for the most current information.

For local office contact information, visit cytiva.com/contact

CY12803-10Feb21-SG



in Australia please contact Bio-Strategy Part of DKSH T: 1800 008 453 | E: sales.au@bio-strategy.com http://www.bio-strategy.com | http://shop.bio-strategy.com

## Cytiva

